## **EDUCATION**

## Number of people, who studied in educational institutions, per 10 thousand population

2017/

2018

1262

59

43

20

23

416,6

269,2

24,3

123,1

13,5

109,6

35,4

14,7

2010/

2011

1440

62

46

 $23^{1}$ 

 $23^{2}$ 

454,7

263,5

33.9

157,3

 $20,2^{1}$ 

 $137,1^{2}$ 

36,1

14,7

2016/

2017

1363

60

42

21

21

416,0

264,2

27.0

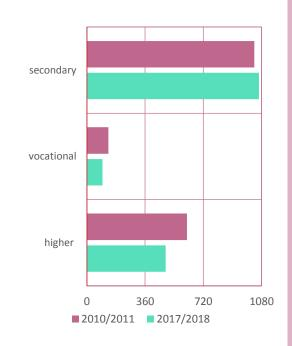
124,8

13,7

111,1

35,3

14,8



Number of educational institutions

colleges, technical/vocation schools

colleges, technical/vocation schools

universities, academies, institutes

teaching and academic staff in HEIs

Number of, thous. persons teachers in secondary

educational institution

universities, academies, institutes

Total number persons enrolled in educational institutions, thous.

secondary vocational

of which

secondary

vocational

of which

higher

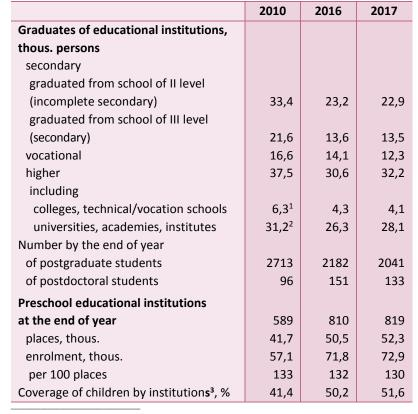
higher

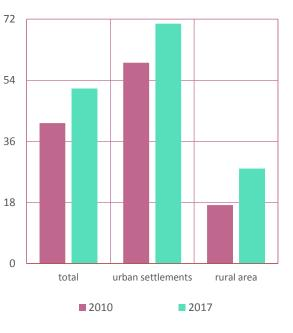
<sup>&</sup>lt;sup>1</sup> Higher educational institutions of I-II levels of accreditation.

<sup>&</sup>lt;sup>2</sup> Higher educational institutions of III-IV levels of accreditation.



## Preschool participation rates<sup>3</sup>,%





<sup>&</sup>lt;sup>1</sup> Higher educational institutions of I-II levels of accreditation.

<sup>&</sup>lt;sup>2</sup> Higher educational institutions of III-IV levels of accreditation.

<sup>&</sup>lt;sup>3</sup> Ratio of the total number of pupils of preschool educational institutions to the number of resident population aged 1-6 (without children studying in the first forms organized in schools).